



Extreme Environment

For high pressure, low temperature, and high temperature applications

















Features

- For applications requiring high accuracy, high reliability, and structural integrity.
- Operating temperatures from -320°F to +1000°F (+1200°F short term).
- Displacement systems withstand pressures up to 3500 or 5000 psi.
- Dual-coil sensor design effectively minimizes radiation effects
- · Hermetically sealed and laser welded.
- · Unaffected by environmental contaminants.

High Precision Sensors for Extreme Environments



Kaman Precision Products manufac tures a line of highprecision sensors and systems specifically for extreme environment applications. These include three displacement

measuring systems, all able to operate at high temperatures.



The high temperature products in this catalog were initially designed for NASA and the nuclear power industry — applications requiring high

reliability, accuracy, and structural integrity. The same engineering skill and technology that went into Kaman's +2000°F microphone for measuring the dB level of jet engine exhaust noise, in the exhaust, went into the design and manufacture of this superior line of high temperature products.



Kaman originally developed the high temperature displacement sensor to measure steam turbine shaft runout in nuclear power plants. They are also used to measure nuclear fuel rod position/vibration, since these

inductive sensors are unaffected by radiation and most other environmental contaminants.

This specialized line of high temperature sensors features precise operation at up to 1000°F continuous and +1200°F short term. They have resolution and repeatability comparable to Kaman's conventional line of high precision systems.



All of Kaman's high temperature transducers are made with sealed, all laser-welded Inconel housings and use metaljacketed, mineral-insulated cable.

The displacement transducers withstand pressures:

KD-1925 greater than 5000 psi; KD-1950 and KD-1975 up to 3500 psi.





High Temperature Displacement Sensors

Features

- Operating temperatures from -320°F to +1000°F
- Excellent linearity
- · Rugged all welded construction
- · Ideal for high pressure environments
- · Hermetically sealed
- · Small error band
- Corrosive gas or liquid environments
- KDM-8200 electronics for the KD-1925, KD-1950 and KD-1975

Typical Applications

- Nuclear reactors
- Steam and gas turbines
- Turbine and rocket engines
- Chemical processes
- Research projects
- High temperature processing

KD-1925, KD-1950 and KD-1975 Displacement Sensors

Kaman's high-temperature displacement sensors provide accurate noncontacting measurement of conductive surface motion in hostile environ - ments. Thermal compensation techniques that maintain sensitivity and linearity with small zero shifts make these accurate high temperature measurements possible.

Kaman's sensors feature laser-welded Inconel construction, making them perfect for a variety of extreme environment applications. The sensors use the versatile KDM-8200 family of signal conditioning electronics. Single channel systems are available in the NEMA-enclosed KDM-8200 or bench-top/rack-mountable KDM-8200. The NEMA enclosure houses an internal power supply, digital panel meter and window kit. Up to eight measuring channels are available in the rack-mountable KDM-8200. (See Kaman's KDM-8200 data sheet for a complete description and additional specifications for these electronics.)



From left to right, KD-1975, KD-1950 and KD-1925 high temperature displacement sensors

Each sensor has dual coils inside the corrosion-resistant case. In operation, an electromagnetic field generated by the active coil penetrates the front of the sensor to induce eddy currents in a conductive target within the sensor's range. Changes in target displacement result in impedance variation in the active coil. This variation is detected by the signal conditioning electronics and converted to a linear analog output signal.

The symmetrical design of the dual coils compensates for constant and slowly changing temperatures from -320°F to +77°F or from 77°F to +1000°F. Measurement quality is unaffected by most corrosive gasses and liquids and most other environmental contaminants such as oil, dirt, radiation, and stray RF and magnetic fields.

The cabling has two sections joined by a LEMO ® transition connector: a high-temperature metal-sheathed, mineralinsulated section designed to the same environmental specifications as the sensor, and a flexible section of Teflon ® jacketed, twisted pair, coax cable for connection to the electronics unit.





High Temperature Displacement Sensor s

Signal Conditioning Electronics

KDM-8200 3U/84 HP



KDM-8200 3U/42 HP



KDM-8200 NEMA enclosure

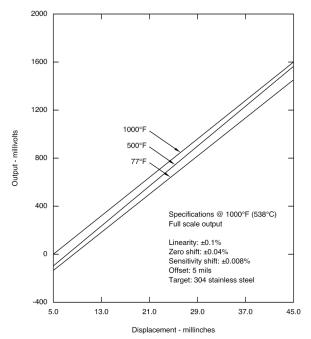


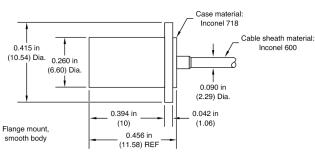


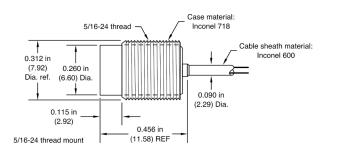


High Temperature Displacement Sensors KD-1925 Displacement Sensor









Specifications

Measuring range* (maximum mechanical offset 0.001 inch)

 KD-1925
 0.050 inch (1.27 mm)

 KD-1925M**
 0.035 inch (0.9 mm)

Electronics KDM-8200 Power input (120 Vac)

Resolution (at mid range)

Static 30 µinch (0.00003 inch)

[0.00076 mm]

Dynamic 50 μinch (0.00005 inch)

[0.0013 mm]

Repeatability 30 µinch at mid range

Operating temp. range -320°F TO +77°F or

+77°F to +1000°F (+538°C) Within ±1.5% FSO at customer

Nonlinearity Within ±1.5% FSO at custor selected calibration temp.

Typical temperature coefficients (over maximum specified

thermal range)

Zero shift 0.03%/°F FSO (0.054%/°C FSO) Sensitivity shift 0.03%/°F FSO (0.054%/°C FSO)

Frequency response 0 -10 kHz (3 dB)

30 kHz available on request

Sensor material Corrosion resistant high temp. nickel chrome alloy (Inconel 718)

welded and hermetically sealed Nickel chrome alloy (Inconel

Cable material Nickel chrome alloy (Inconel 600) sheathed, mineral insulated

Standard cable lengths

Hardline 10 feet Softline 5 feet

Target material Conductors - nonmagnetic

and magnetic To 5000 psi

Operating pressure range

Standard mounting

configurations
1. 5/16-24 thread mount
2. Flange mount, smooth body

*Change from standard may degrade specifications.

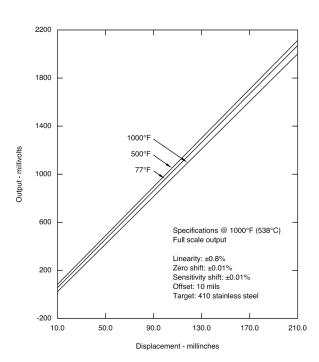
**For magnetic targets.

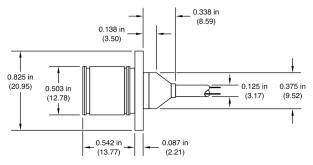




High Temperature Displacement Sensor s KD-1950 Displacement Sensor







Specifications

Measuring range* (maximum mechanical offset 0.005 inch)

KD-1950 0.150 inch (3.81 mm) 0.100 inch (2.54 mm) KD-1950M** KDM-8200 with internal Electronics

power supply

Power input (120 Vac)

Output (electrical zero offset up to 50% of measuring range)

KD-1950 0-1.5 Vdc nominal KD-1950M** 0-1.0 Vdc nominal

Resolution (at mid range)

Static 50 μinch (0.00005 inch)

[0.0013 mm]

Dynamic 100 µinch (0.0001 inch)

[0.0025 mm]

Repeatability 100 µinch at mid range

-320°F to +77°F or

Operating temp. range +77°F to +1000°F (+538°C)

Within ±1% FSO at customer

selected calibration temp. Typical temp. coefficients (over maximum specified thermal

range)

Nonlinearity

0.02%/°F FS0 (0.036%/°C) Zero shift Sensitivity shift 0.02%/°F FS0 (0.036%/°C)

Frequency response 0-10 kHz (3 dB)

Sensor material Corrosion resistant high temp.

> nickel chrome alloy (Inconel 625) welded and hermetically sealed

Cable material Nickel chrome alloy (Inconel 600)

sheathed, mineral insulated

Standard cable lengths

Hardline 10 feet Softline 5 feet

Optional lengths Available upon request

Target material Conductors - nonmagnetic and

> magnetic To 3500 psi

Operating pressure range

Standard mounting

configurations Flange mount, smooth body

*Change from standard may degrade specifications.

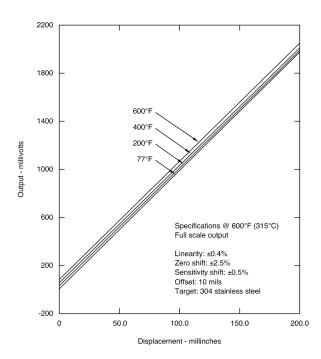
**For magnetic targets.

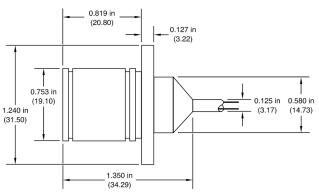




High Temperature Displacement Sensor s KD-1975 Displacement Sensor







Specifications

(maximum mechanical offset 0.010 inch) Measuring range*

KD-1975 0.200 inch (5 mm) KD-1975M** 0.100 inch (2.5 mm)

Electronics KDM-8200 with internal power

supply

Power input (120 Vac)

Output (electrical zero offset up to 50% of measuring range)

KD-1975 0-2 Vdc nominal KD-1975M** 0-1 Vdc nominal

Resolution (at mid range)

Static 100 μinch (0.0001 inch)

[0.0025 mm]

100 µinch (0.0001 inch) Dynamic

[0.0025 mm]

Repeatability 100 µinch at mid range Operating temp. range

-320°F to +77°F or

+77°F to +1000°F (+538°C) Within ±1% FSO at customer **Nonlinearity**

selected calibration temp.

Typical temperature coefficients (over maximum specified

thermal range)

Cable material

0.01%/°F FSO (0.018%/°C) Zero shift Sensitivity shift 0.01%/°F FS0 (0.018%/°C) Frequency response 0-2.5 kHz (3 dB). Higher

frequency response available

Sensor material Corrosion resistant high temp. nickel chrome alloy (Inconel 625)

welded and hermetically sealed Nickel chrome alloy (Inconel 600)

sheathed, mineral insulated

Standard cable lengths

Hardline 10 feet Softline 5 feet

Optional lengths Available on request

Target material Conductors - Nonmagnetic and

> magnetic To 3500 psi

Operating pressure range

Standard mounting

configurations

Flange mount, smooth body

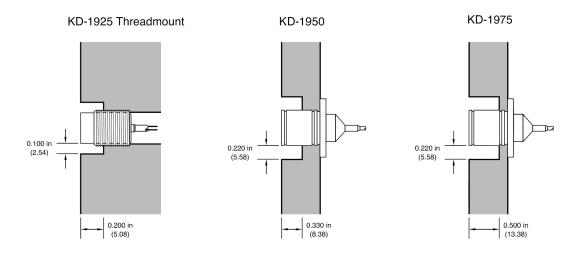
*Change from standard may degrade specifications.

**For magnetic targets.

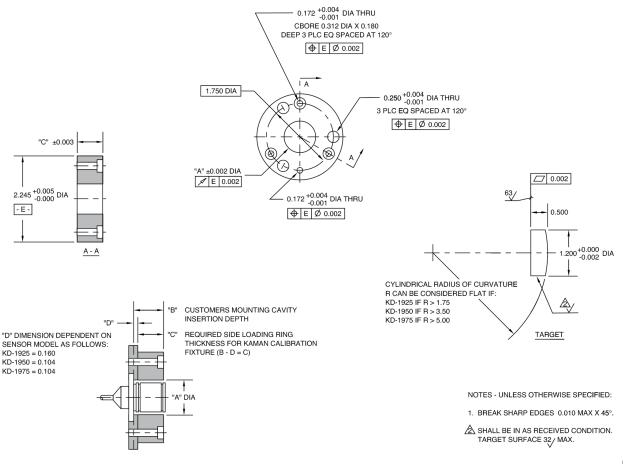




High Temperature Displacement Sensors **Mounting Considerations**



Customer supplied sideloading ring and target



Page 8/8

The information provided herein is to the best of our knowledge true and accurate, it is provided for guidance only. All specifications are subject to change without prior notification.

Althen stands for pioneering measurement and custom sensor solutions. In addition we offer services such as calibration, design & engineering, training and renting of measurement equipment.